

MTP®/MPO Trunk Cables Datasheet

IDEAL FOR DATA CENTER HIGH DENSITY CABLING SYSTEM

Designed for data center applications requiring quick infrastructure deployment such as main, horizontal, and zone distribution areas.



MTP®/MPO Trunk Cables

MTP®/MPO trunk multifiber cable assemblies facilitate rapid deployment of high density backbone cabling in data centers and other high fiber environments, reducing network installation or reconfiguration time and cost. They are used to interconnect cassettes, panels or ruggedized MTP®/MPO fanouts, spanning MDA, HDA and EDA zones.

Standards Compliance

- RoHS, CE (EN 50575 CPR), ISO9001 and WEEE Compliant
- EIA/TIA, Telecocordia GR-326-CORE Standards
- IEC61754-7
- TIA 605-4 (FOCIS 5)
- YD/T1272.5

Features

- US Conec MTP® connector, Senko MPO Plus® premium connector
- SMF-28® Ultra optical fiber, Corning Clearcurve® OM3/OM4 fiber, YOFC Maxband® OM5 fiber
- OS2, OM3, OM4, OM5 available
- 0.35dB elite low loss connector
- · Factory terminated and tested
- Allow easy migration from 10GbE to 40GbE or 100GbE
- Pulling eyes are provided as an option to protect the fiber ends during installation



Technical Specification

Construction	Description	
Fiber Count	8-144 Fibers	
Fiber Mode	Single Mode: OS2 9/125μm Multimode: OM3/OM4/OM5 50/125μm	
Fiber Brand	OS2: SMF-28® Ultra optical fiber OM3/OM4: Corning ClearCurve® fiber OM5: YOFC Maxband® fiber	
Connector Type	MTP® Female, Male; MPO Female, Male	
Connector Brand	US Conec MTP®, Senko MPO Plus®	
Polarity	Type A, Type B, Type C	
Cable Jacket Ratings	Plenum (OFNP) Low Smoke Zero Halogen (LSZH) Riser (PVC)	
Cable Type	Cable Type Bunch	

Color Codes	MTP*	МРО
	OS2: Yellow	OS2: Yellow
Cable Jackets	OM3: Aqua	OM3: Aqua
	OM4: Magenta	OM4: Magenta
	OM5: Lime Green	OM5: Lime Green
	OS2: Green	OS2: Green
Connectors	OM3/OM4: Aqua/Magenta	OM3/OM4: Aqua
	OM5: Lime Green	OM5: Lime Green
	8 Fibers: Gray	
Boots	12 Fibers: Black	8/12/24 Fibers: Black
	24 Fibers: Red	



Technical Specification

Physical Properties	Description	
Cable Diameter*	3.0mm	
Breakout Length	0.5/0.3m	
Minimum Bend Radius	Single Mode: 10.0mm, Multimode: 7.5mm	
Operating Temperature	-10°C to +70°C	
Storage Temperature	-40°C to +85°C	

^{*} Please kindly note that the cable diameter of standard single MTP®/MPO cable is 3.0mm, and as for cables with different bundles, the trunk diameter is different, as shown below.

Bundle Count	MTP*/MPO-12	MTP®/MPO-24	Trunk Diameter
2 Bundles*	24 Fibers	48 Fibers	7.2mm
3 Bundles	36 Fibers	72 Fibers	9.3mm
4 Bundles	48 Fibers	96 Fibers	9.5mm
6 Bundles	72 Fibers	144 Fibers	11.7mm
8 Bundles	96 Fibers	/	12.01mm
12 Bundles	144 Fibers	/	17.3mm

^{*} The "bundle" means a combination of several fibers. For example, as for MTP®/MPO-12 cables, 2 bundles mean 24 Fibers (2x 12F); for MTP®/MPO-24 cables, 2 bundles mean 48 Fibers (2x 24F).



Technical Specification

Optical Properties	Description
	Single Mode: ≤0.32 at 1310nm, ≤0.18 at 1550nm
Attenuation (dB/km)	OM3/OM4 Multimode: ≤2.3 at 850nm, ≤0.6 at 1300nm
	OM5 Multimode: ≤2.3 at 850nm, ≤1.7 at 953nm, ≤0.6 at 1300nm
Insertion Loss (dB)	Single Mode: ≤0.35, Multimode: ≤0.35
	Single Mode: UPC Polish: ≥50, APC Polish: ≥60
Return Loss (dB)	Multimode: ≥20
Wavelength (nm) Single Mode: 1310/1550, Multimode: 850/1300	

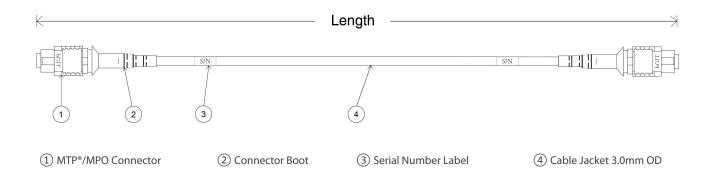
Transmission Distance

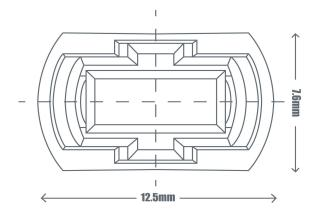
 $Multimode\ fiber\ backbone\ cabling\ distances\ for\ 10\ Gbps,\ 40\ Gbps,\ and\ 100\ Gbps\ applications.$

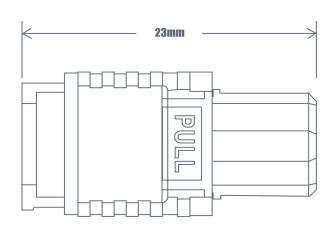
Backbone Application	Standard Specified Max. Distance		
	ОМЗ	OM4	ОМ5
10GBASE-SR (850nm)	300m (984ft)	400m (1312ft)	400m (1312ft)
40GBASE-SR4	100m (328ft)	150m (492ft)	150m (492ft)
40GBiDi	100m (328ft)	150m (492ft)	200m (689ft)
40GBASE-eSR4	300m (984ft)	400m (1312ft)	400m (1312ft)
40G SWDM4	240m (787ft)	350m (1148ft)	440m (1444ft)
100GBASE-SR10	100m (328ft)	150m (492ft)	150m (492ft)
100GBASE-SR4	70m (230ft)	100m (328ft)	100m (328ft)
100GBASE-eSR4	200m (689ft)	300m (984ft)	300m (984ft)
100G SWDM4	75m (246ft)	100m (328ft)	150m (492ft)



Technical Drawing









Fiber Optic Cleaning

US Conec IBC™ MPO Connectors Cleaner



Characteristics

- For cleaning ferrules pinned or non-pinned.
- Designed for cleaning the ferrule end-faces of MTP®/MPO connectors.
- Narrow design reaches tightly spaced MTP®/MPO adapters.
- Cost effective tool for cleaning fiber end-faces without the use of alcohol.

NEOCLEAN®-R2 Fiber Optic Cassette Cleaner



Characteristics

- Effective on a variety of contaminates including dust and oils.
- Widely used in optical network maintenance, engineering or equipment
- Cassette tapes are available for replacement after 400+ cleaning operations to ensure low cleaning cost.

ID	Description
#106327	US Conec IBC™ Brand Cleaner MPO II, for 8/12/24 Fibers MPO Connectors (525+ Times)
#106397	US Conec IBC™ Brand Cleaner MTP®-16, for 16 Fibers MPO Connectors (525+ Times)
#91449	NEOCLEAN®-R2 Fiber Optic Cassette Cleaner for SC/FC/ST/LC/MPO Connectors (400+ Times)



Test Center

Comprehensive performance testing system ensures more secure operation and keeps more stable and reliable data connection. 3D interferometer provides verification of MTP*/MPO polishing process, and making all parameters of the polished MT ferrule complies and exceeds industry standards. Clean optical connectors are paramount in providing a reliable, high-performance fiber optic infrastructure.

Professional Test Equipment



Test Assured Program







3D Interferometer Test

End-Face Inspection

Test Report of IL & RL



Hot Products

ID	Description
#68017	1m (3ft) MTP® Female, 12F OM4, Type B, Elite, Plenum (OFNP)
#68041	1m (3ft) MTP® Female, 24F OM4, Type A, Elite, Plenum (OFNP)
#116390	1m (3ft) MTP® Female, 12F OM5, Type B, Elite, Plenum (OFNP)
#68018	1m (3ft) MTP® Female, 12F OS2, Type B, Elite, Plenum (OFNP)
#72421	1m (3ft) MTP® Female, 24F OS2, Type A, Elite, Plenum (OFNP)









The information in this document is subject to change without notice. FS has made all efforts to ensure the accuracy of the information, but all information in this document does not constitute any kind of warranty.